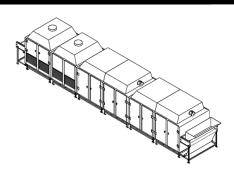
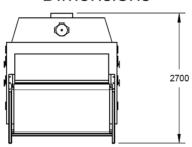
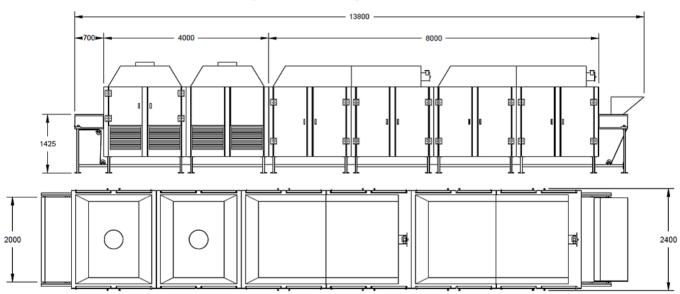


VESTA V2000-4H-2C



Dimensions





Throughput Ranges

The table below is calculated on a nut roast for a product @ 467kg/m³ with a roast time of 15 minutes.

Bed Depth (mm)	Throughput (Kg/Hr)
25	7 4 7
50	1494
75	2242
100	2989
125	3736

Additional Information

Specifications	V2000-4H-2C
Bed Depth Range	25mm to 125mm
Residence Time Range	6 minutes to 60 minutes
Heat Capacity Range (typically)*	18kW to 525kW
Steel (Structural Material)	Stainless Steel, 304 & 316 Grade
Belt Width	2000mm Stainless Steel Mesh Belt
* Actual Heat Canacity range is determined and will vary	v for each client's individual requirements. This is a quide only